## IEC Appliance Inlet C20, Screw-on Mounting, Front Side, Solder or Quick-connect Terminal

PA, black or grey, UL 94V-0



C20



70° C

See below:

**Approvals and Compliances** 

Description - Panel mount: Screw-on mounting, front side - Appliance Inlet, Pin temperature 70 °C, Protection class I, - Solder / Quick Connect		References We recommend for new applications the type 4798 Weblinks pdf data sheet, html datasheet, General Product Information, Approvals, Distributor-Stock-Check, Accessories, Detailed request for product		
Technical Data				
Ratings IEC	16A / 250VAC; 50Hz	Appliance inlet/-outlet	C20 acc. to IEC 60320-1	
Ratings UL/CSA	20A / 250VAC; 60Hz		UL 60320-1, CSA C22.2 no. 60320-1 (for cold conditions) pin-temperature 70	
Dielectric Strength	> 3 kVAC between L-N			
	> 1.5 kVAC between L/N-PE		°C, 16A, Protection Class I	
	(1 min/50 Hz)			
Allowable Operation Tempe-	-25 °C to 70 °C			
rature				
IP-Protection	front side IP20 acc. to IEC 60529			
Protection against electric shock	Suitable for appliances with protection class I acc. to IEC 61140			

#### **Approvals and Compliances**

Material: Housing

Detailed information on product approvals, code requirements, usage instructions and detailed test conditions can be looked up in Details about Approvals

SCHURTER products are designed for use in industrial environments. They have approvals from independent testing bodies according to national and international standards. Products with specific characteristics and requirements such as required in the automotive sector according to IATF 16949, medical technology according to ISO 13485 or in the aerospace industry can be offered exclusively with customer-specific, individual agreements by SCHURTER.

#### **Approvals**

The approval mark is used by the testing authorities to certify compliance with the safety requirements placed on electronic products. Approval Reference Type: 1621

Approval Logo	Certificates	Certification Body	Description
10	VDE Approvals	VDE	Certificate Number: 40026179
c <b>FL</b> °us	UL Approvals	UL	UR File Number: E96454

# **Product standards**

Product standards that are referenced

Organization	Design	Standard	Description
<u>IEC</u>	Designed according to	IEC 60320-1	Appliance couplers for household and similar general purposes
(ŲL)	Designed according to	UL 60320-1	Standard for Attachment Plugs and Receptacles
CSA Group	Designed according to	CSA C22.2 no. 60320-1	General Use Receptacles, Attachment Plugs, and Similar Wiring Devices

## **Application standards**

Application standards where the product can be used

Organization	Design	Standard	Description
<u>IEC.</u>	Suitable for applications acc.	IEC/UL 62368-1	Audio/video, information and communication technology equipment - Part 1: Safety requirements

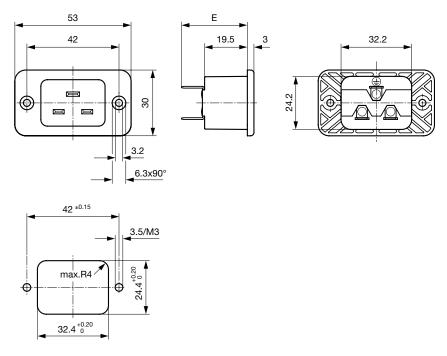
## Compliances

The product complies with following Guide Lines

Identification	Details	Initiator	Description
C€	CE declaration of conformity	SCHURTER AG	The CE marking declares that the product complies with the applicable requirements laid down in the harmonisation of Community legislation on its affixing in accordance with EU Regulation 765/2008.
UK CA	UKCA declaration of conformity	SCHURTER AG	The UKCA marking declares that the product complies with the applicable requirements laid down in the British Amendment of Regulation (EC) 765/2008.
RoHS	RoHS	SCHURTER AG	Directive RoHS 2011/65/EU, Amendment (EU) 2015/863
<b>©</b>	China RoHS	SCHURTER AG	The law SJ $/T$ 11363-2006 (China RoHS) has been in force since 1 March 2007. It is similar to the EU directive RoHS.
REACH	REACH	SCHURTER AG	On 1 June 2007, Regulation (EC) No 1907/2006 on the Registration, Evaluation, Authorization and Restriction of Chemicals 1 (abbreviated as "REACH") entered into force.

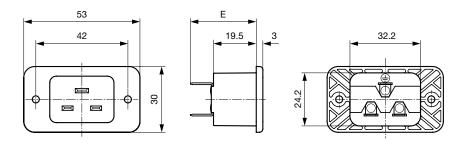
# Dimensions [mm]

Screw-on mounting with countersunk holes



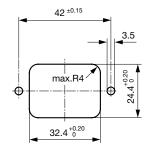
- E: Solder terminals short: 24.5 mm
- E: Solder terminals long: 28.5 mm
- E: Quick connect terminals 4.8x0.8 mm: 29.0 mm
- E: Quick connect terminals 6.3x0.8 mm: 30.0 mm

## Screw-on mounting with through holes (rivet)



Terminal N

Grey



- E: Solder terminals short: 24.5 mm
- E: Solder terminals long: 28.5 mm
- E: Quick connect terminals 4.8x0.8 mm: 29.0 mm
- E: Quick connect terminals 6.3x0.8 mm: 30.0 mm

# Config. Code

# 1621 - H - A B C 0- D - E

The characters are placeholders for the correspondingly keys of selections from the key tables.

Туре		Configuration key
protection class I		Х
1621 - H - <b>A</b> B C 0- D - E <b>= Terminals</b>		
Terminal L		Configuration key
short solder terminal (L = 4.8 mm)		2
long solder terminal (L = 8.5 mm)		3
Blade terminal (4.8 x 0.8 mm)	0	8
Blade terminal (6.3 x 0.8 mm)	0	9

	key
short solder terminal (L = 4.8 mm)	2
long solder terminal (L = 8.5 mm)	3
Blade terminal (4.8 x 0.8 mm)	8
Blade terminal (6.3 x 0.8 mm)	9
Symbols similar as in table A	
1621 - H - A B <b>C</b> 0- D - E <b>= Terminals</b>	
Terminal Ground	Configuration key
short solder terminal (L = 4.8 mm)	2
long solder terminal (L = 8.5 mm)	3
Blade terminal (4.8 x 0.8 mm)	8
Blade terminal (6.3 x 0.8 mm)	9
Symbols similar as in table A	
1621 - H - A B C 0- <b>D</b> - E <b>= Color</b>	
Color	Configuration key
Black	Α

В

Configuration

1621 - H - A B C 0- D - <b>E</b> = <b>Style</b>	Style	Configuration key
	flange with countersunk holes	1
	flange with through holes	2

#### **All Variants**

Terminals L / N	Terminal Ground	Color	Style	Config. Code	Order Number	
Solder terminal short (L = 4.8 mm)	Solder terminal short (L = 4.8 mm)	black	Flange with countersunk holes	1621-X-2220-A-100	6163.0001	
Quick connect terminal (6.3 x 0.8 mm)	Quick connect terminal (6.3 x 0.8 mm)	black	Flange with countersunk holes	1621-X-9990-A-100	6163.0004	
Quick connect terminal (6.3 x 0.8 mm)	Quick connect terminal (6.3 x 0.8 mm)	black	Flange with through holes	1621-X-9990-A-200	6163.0005	

The listed variants should be available from stock. Other versions on request <a href="https://www.schurter.com/contact">www.schurter.com/contact</a>

Most Popular.

Availability for all products can be searched real-time: https://www.schurter.com/en/info-center/support-tools/stock-check-distributors

#### **Accessories**

#### Description



RC320 Rear Cover for Power Entry Module

# Mating Outlets/Connectors

# Category / Description



#### Connector Overview complete

4795, Mounting: Power Cord, Cable Connector: IEC C19	4795
4790, Mounting: Power Cord, Screw Connector: IEC C19	4790
0104U, Mounting: Power Supply Cord, Screw clamps Connector: IEC C19	0104U

# Mating Outlets/Connectors shuttered



Power Cord Overview complete

VAC19KS, Overview, V-Lock cord retaining, diverse Connector IEC C19, diverse, black

VAC19KS