IEC Appliance Inlet C20 with Filter, Circuit Breaker TA45 (recessed)



Screw-on from front side Rocker non-illuminated white



Screw-on from front side Rocker illuminated orange

C20



70° C

See below:

Approvals and Compliances

Description

- Panel mount : Screw-on mounting front side
- 3 Functions:
- Appliance Inlet Protection class I, circuit breaker type TA45 2-pole . Line filter in standard and medical version
- Quick connect terminals 6.3 x 0.8 mm

Characteristics

- All single elements are already wired
- Circuit Breaker non-illuminated or illuminated
- With EMC-shield

MOOP, 1 MOPP)

- For applications according IEC/UL 62368-1 we recommend variants with bleed resistor Suitable for use in medical equipment according to IEC/UL 60601-1 (1

Other versions on request

- Variant with notch for V-Lock mating Cordsets

References

Alternative: version without line filter EF11 Alternative: Standard version

pdf data sheet, html datasheet, General Product Information, Approvals, Distributor-Stock-Check, Accessories, Detailed request for product

Technical Data

Ratings IEC	12 - 16 A @ Ta 40 °C / 250 VAC; 50 Hz
Ratings UL/CSA	12 - 20 A @ Ta 40 °C / 250 VAC; 60 Hz
Leakage Current	standard < 0.5 mA (250 V / 60 Hz) medical < 5 µA (250 V / 60 Hz)
Dielectric Strength	> 1.7 kVDC between L-N > 2.7 kVDC between L/N-PE Test voltage (2 sec)
Allowable Operation Temperature	-10°C to 55°C
Climatic Category	10/055/21 acc. to IEC 60068-1
IP-Protection	front side IP40 acc. to IEC 60529
Protection Class	Suitable for appliances with protection class I acc. to IEC 61140
Terminal	Quick connect terminals 6.3 x 0.8 mm
Panel Thickness S	Screw: max 8 mm Mounting screw torque max 0.5 Nm
Material	Thermoplastic, black, UL 94V-0

Appliance inlet/-outlet	C20 acc. to IEC 60320-1,
	UL 498, CSA C22.2 no. 42 (for cold
	conditions) pin-temperature 70 °C, 16A,
	Protection Class I
Circuit Breakers	Acc. IEC/EN 60934, UL 1077, CSA
	22.2 no. 235
	2-pole rocker switch, illuminated or non-
	illuminated. Optional with undervoltage-
	or remote trip release
	Short circuit capacity Icn:
	at $\ln < 3A/240VAC : 10 \times \ln$
	at In ≥ 3A/240VAC : 300A
Line Filter	Standard and Medical Version, IEC
	60939, UL 1283, CSA C22.2 no. 8
	Technical Details
MTBF	> 100'000h acc. to MIL-HB-217 F

Approvals and Compliances

Detailed information on product approvals, code requirements, usage instructions and detailed test conditions can be looked up in Details about Approvals

SCHURTER products are designed for use in industrial environments. They have approvals from independent testing bodies according to national and international standards. Products with specific characteristics and requirements such as required in the automotive sector according to IATF 16949, medical technology according to ISO 13485 or in the aerospace industry can be offered exclusively with customer-specific, individual agreements by SCHURTER.

Approvals

The approval mark is used by the testing authorities to certify compliance with the safety requirements placed on electronic products. Approval Reference Type: EF12

Approval Logo	Certificates	Certification Body	Description
10	VDE Approvals	VDE	Certificate Number: 40001520
c FL °us	UL Approvals	UL	UR File Number: E72928

Product standards

Product standards that are referenced

Organization	Design	Standard	Description
<u>IEC</u>	Designed according to	IEC 60320-1	Appliance couplers for household and similar general purposes
<u>IEC</u>	Designed according to	IEC 60939	Passive filters for suppressing electromagnetic interference
<u>IEC</u>	Designed according to	IEC 61058-1	Switches for appliances. Part 1. General requirements
(I)	Designed according to	UL 498	Standard for Attachment Plugs and Receptacles
(I)	Designed according to	UL 1283	Passive filters for suppressing electromagnetic interference
GB Group	Designed according to	CSA C22.2 no. 42	General Use Receptacles, Attachment Plugs, and Similar Wiring Devices
GSA Group	Designed according to	CSA C22.2 no. 8	Electromagnetic interference (EMI) filters

Application standards

Application standards where the product can be used

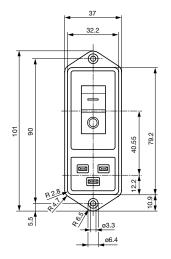
Organization	Design	Standard	Description
<u>IEC</u>	Suitable for applications acc.	IEC/UL 62368-1	Audio/video, information and communication technology equipment - Part 1: Safety requirements
<u>IEC</u>	Suitable for applications acc.	IEC 60601-1	Medical electrical equipment - Part 1: General requirements for basic safety and essential performance

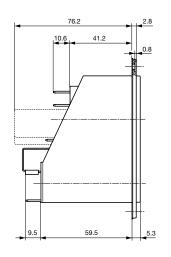
Compliances

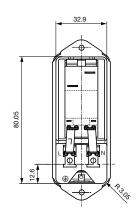
The product complies with following Guide Lines

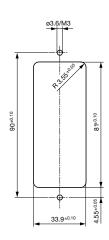
Identification	Details	Initiator	Description
C€	CE declaration of conformity	SCHURTER AG	The CE marking declares that the product complies with the applicable requirements laid down in the harmonisation of Community legislation on its affixing in accordance with EU Regulation 765/2008.
UK CA	UKCA declaration of conformity	SCHURTER AG	The UKCA marking declares that the product complies with the applicable requirements laid down in the British Amendment of Regulation (EC) 765/2008.
RoHS	RoHS	SCHURTER AG	Directive RoHS 2011/65/EU, Amendment (EU) 2015/863
50	China RoHS	SCHURTER AG	The law SJ / T 11363-2006 (China RoHS) has been in force since 1 March 2007. It is similar to the EU directive RoHS.
REACH	REACH	SCHURTER AG	On 1 June 2007, Regulation (EC) No 1907/2006 on the Registration, Evaluation, Authorization and Restriction of Chemicals 1 (abbreviated as "REACH") entered into force.
V -Lock		SCHURTER AG	V-Lock system are based on a matching plug-dose combination. The connector is equipped with a notch intended for use with the latching cordset. The cord latching system prevents against accidental removal of the cordset.
T	Medical Equipment	SCHURTER AG	Suitable for use in medical equipment according to IEC/UL 60601-1 (1 M00P, 1 M0PP)

Dimension [mm]









* --- Version TA45 with undervoltage release

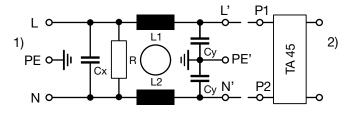
Technical Data of Filter-Components

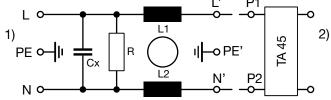
Rated Current [A]	Filter-Type	Inductances L [mH]	Capacitance CX [nF]	Capacitance CY [nF]	R [M Ω]
12	Standard version	2 x 0.8	100	2.2	1
16	Standard version	2 x 0.6	100	2.2	1
20	Standard version	2 x 0.3	100	2.2	1
12	Medical Version (M5)	2 x 0.8	100	-	1
16	Medical Version (M5)	2 x 0.6	100	-	1
20	Medical Version (M5)	2 x 0.3	100	-	1

Diagrams

Standard version

Medical Version (M5)





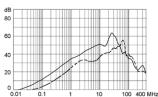
1) Line 2) Load 1) Line 2) Load

Attenuation Loss

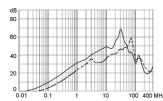
- - - - 50Ω differential mode _____ 50Ω common mode

Standard version

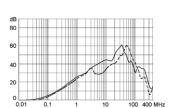






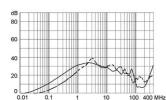




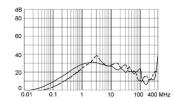


Medical version (M5)

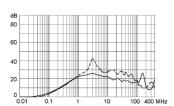








20 A



Effect of ambient temperature

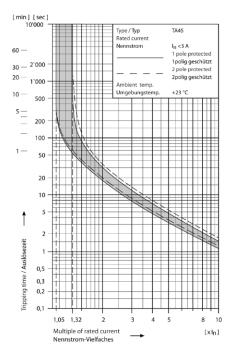
The units are calibrated for an ambient temperature of $\pm 23^{\circ}$ C. To determine the rated current for a lower or higher ambient temperature, use a correction factor (typical value) from the table below:

Ambient Temperature [°C]	Correction factor
-10	0.89
-5	0.91
0	0.92
+23	1.00
+30	1.03
+40	1.08
+55	1.16

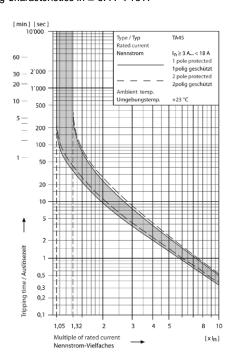
Example: With a nominal current of 5A and an ambient temperature of 40° C, a correction factor of 1.08 results. This results in a nominal current of 5.5 A, which is rounded up to the next higher nominal current 6 A.

Time-Current-Curves

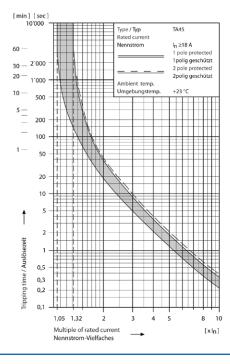
Tripping Characteristics $I_n < 3 A$



Tripping Characteristics In $\geq 3... < 18 \text{ A}$

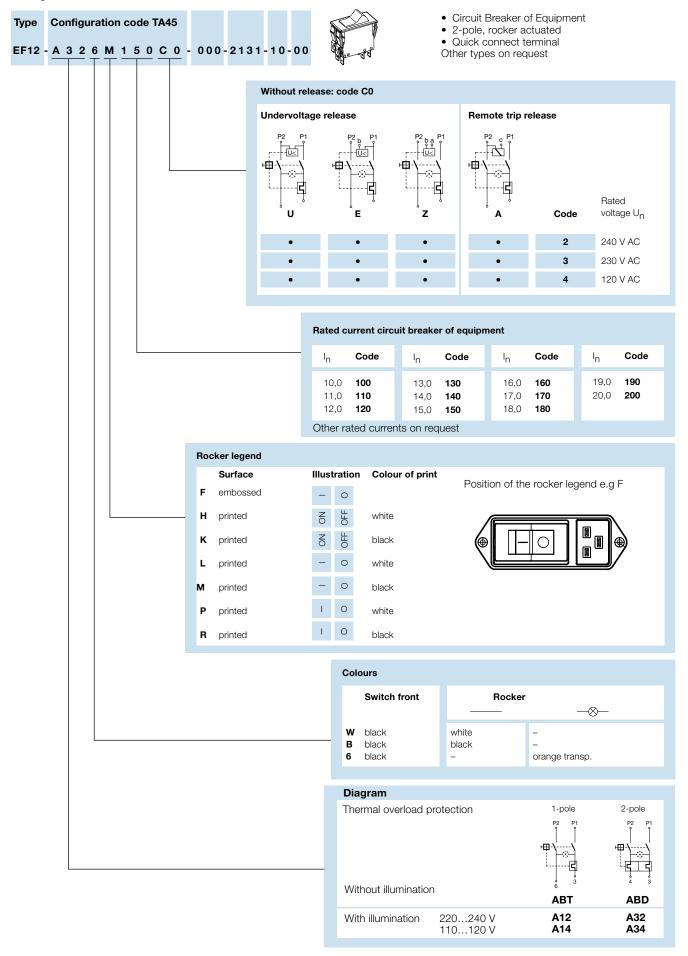


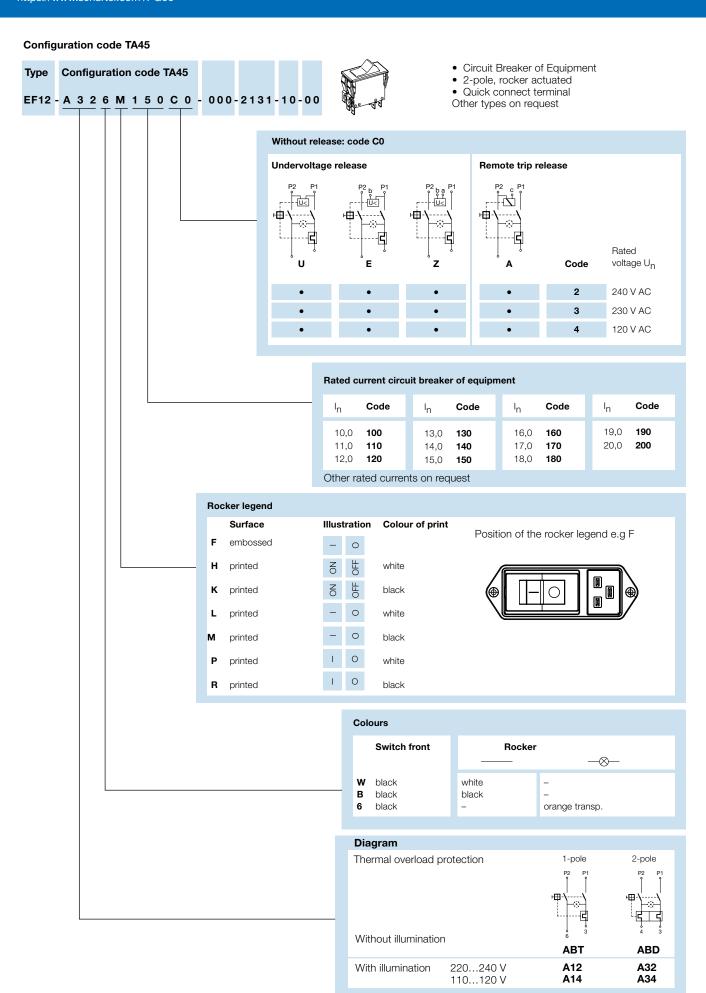
Tripping Characteristics In ≥ 18 A



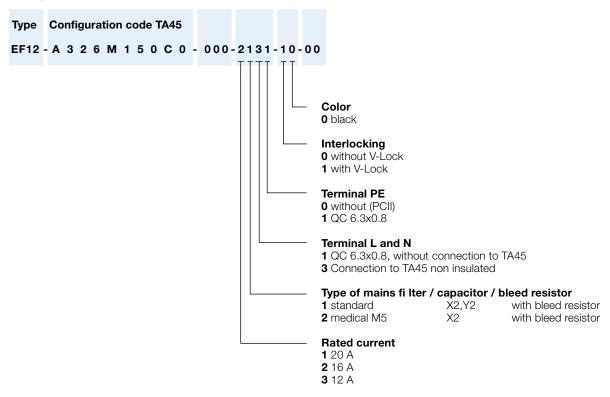
Order number key

Configuration code TA45





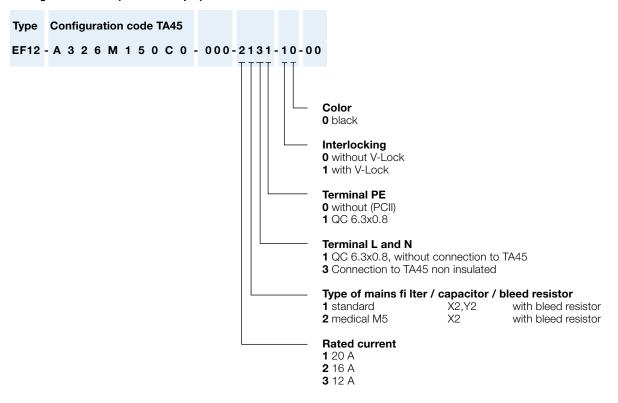
Configuration code (Order example)



The rated current of the mains filter must not be less than the tripping current of the circuit breaker for equipment.

Only the rated filter current is shown in the item description on the packaging.

Configuration code (Order example)



The rated current of the mains filter must not be less than the tripping current of the circuit breaker for equipment. Only the rated filter current is shown in the item description on the packaging.

Variants

Circuit Break	ers			Filter		Connectors				
Rated Cur- rent [A]	Rocker co- lour	Illumination	Add-on mo- dules	Rated Cur- rent [A]	Filter Type	Protection Class	V-Lock	Internally wired	Config. Code	Order Number
12	black	non-illumi- nated	-	12	Standard version	I		prewired	EF12-ABD- WF120C0-000-3131-00-00	EF12.1034.3110.01
15	black	non-illumi- nated	-	16	Standard version	I		prewired	EF12-ABD- WF150C0-000-2131-00-00	EF12.0885.2110.01
15	black	non-illumi- nated	-	20	Standard version	I		prewired	EF12-ABD- BL150C0-000-1131-00-00	EF12.1089.1110.01
16	black	non-illumi- nated	-	16	Standard version	ļ		prewired	EF12-ABT- WF160C0-000-2131-00-00	EF12.0034.2110.01
16	black	non-illumi- nated	-	16	Standard version	I		prewired	EF12-ABD- WF160C0-000-2131-00-00	EF12.0699.2110.01
16	black	non-illumi- nated	-	16	Standard version	Į		prewired	EF12-ABD- BL160C0-000-2131-00-00	EF12.2105.2110.01
16	black	non-illumi- nated	-	16	Standard version	1		prewired	EF12-ABT- BP160C0-000-2131-00-00	EF12.3103.2110.01
20	black	non-illumi- nated	-	20	Standard version	I		prewired	EF12-ABT- WF200C0-000-1131-00-00	EF12.0035.1110.01
20	black	non-illumi- nated	-	20	Standard version	1		prewired	EF12-ABD- WF200C0-000-1131-00-00	EF12.0572.1110.01
20	black	non-illumi- nated	-	20	Standard version	I		prewired	EF12-ABT- WF200U2-000-1131-00-00	EF12.1164.1110.01
20	black	non-illumi- nated	-	20	Standard version	1		prewired	EF12-ABD- BL200C0-000-1131-00-00	EF12.2196.1110.01
20	black	non-illumi- nated	-	20	Standard version	I		prewired	EF12- A326K200C0-000-1131-00-00	EF12.2561.1110.01
20	black	non-illumi- nated	-	20	Standard version	1		prewired	EF12-ABD- WM200C0-000-1131-00-00	EF12.2961.1110.01

Circuit Break	ers			Filter		Connectors				
Rated Cur- rent [A]	Rocker co- lour	Illumination	Add-on mo- dules	Rated Cur- rent [A]	Filter Type	Protection Class	V-Lock	Internally wired	Config. Code	Order Number
20	black	non-illumi- nated	-	20	Standard version	1		prewired	EF12- A126K200C0-000-1131-00-00	EF12.3197.1110.01
16	black	non-illumi- nated	-	16	Medical Ver- sion (M5)	I		prewired	EF12-ABD- WF160C0-000-2231-00-00	EF12.0699.2210.01
20	black	non-illumi- nated	-	20	Medical Ver- sion (M5)	I		prewired	EF12-ABT- WF200C0-000-1231-00-00	EF12.0035.1210.01

Most Popular.

Availability for all products can be searched real-time: https://www.schurter.com/en/info-center/support-tools/stock-check-distributors

Packaging unit

16 Pcs

Accessories

Description



Cord_retaining_kits
Cord retaining strain relief

Flat head, H 4700.0008

Mating Outlets/Connectors

Category / Description



Connector Overview complete

4795, Mounting: Power Cord, Cable Connector: IEC C19	4795
4790, Mounting: Power Cord, Screw Connector: IEC C19	4790
0104U, Mounting: Power Supply Cord, Screw clamps Connector: IEC C19	0104U

Mating Outlets/Connectors shuttered



Power Cord Overview complete

VAC19KS, Overview, V-Lock cord retaining, diverse Connector IEC C19, diverse, black

VAC19KS