Power Entry Modules with Line Filter https://www.schurter.com /PG06

FKH

IEC Appliance Inlet C14 with Filter, Fuseholder 1-pole, Line Switch 2-pole



Screw-on mounting from front side Aluminum



70° C

Description

- Panel mount :
- Screw-on mounting front side
- 4 Functions :
- Appliance Inlet Protection class I , Line Switch 2-pole , Fuseholder for fuse-links 5 x 20 mm 1-pole , Line-filter in standard version
- Quick connect terminals 6.3 x 0.8 mm



Screw-on mounting from front side Nickel plated steel

See below: **Approvals and Compliances**

Characteristics

- Compact design with optimal shielding
- All single elements are already wired
- Plug removal necessary for fuse-link replacement
- With EMC-shield
- Suitable for use in medical equipment according to IEC/UL 60601-1 (1 MOOP, 1 MOPP)
 - For applications according IEC/UL 62368-1 we recommend variants with bleed resistor

Other versions on request

- Medical Version (M80)

References

Alternative: version with 2-stage filter FKHD We recommend for new applications the type DD12

Weblinks

pdf data sheet, html datasheet, General Product Information, Approvals, Distributor-Stock-Check, Accessories, Detailed request for product

Technical Data

| Ratings IEC | 1 - 10 A @ Ta 40 °C / 250 VAC; 50 Hz |
|----------------------------|---|
| Ratings UL/CSA | 1 - 10 A @ Ta 40 °C / 250 VAC; 60 Hz |
| Leakage Current | standard < 0.25 mA (250 V / 60 Hz) |
| Dielectric Strength | > 1.7 kVDC between L-N |
| | > 2.7 kVDC between L/N-PE |
| | Test voltage (2 sec) |
| Allowable Operation Tempe- | -25 °C to 85 °C |
| rature | |
| Climatic Category | 25/085/21 acc. to IEC 60068-1 |
| IP-Protection | front side IP40 acc. to IEC 60529 |
| Protection Class | Suitable for appliances with protection |
| | class I acc. to IEC 61140 |
| Terminal | Quick connect terminals 6.3 x 0.8 mm |
| Panel Thickness S | Screw: max 8 mm |
| | Mounting screw torque max 0.5 Nm |
| Material | Thermoplastic, black, UL 94V-0 |
| | |

| Appliance inlet/-outlet | C14 acc. to IEC 60320-1, |
|--------------------------|---|
| | UL 498, CSA C22.2 no. 42 (for cold |
| | conditions) pin-temperature 70 °C, 10A, |
| | Protection Class I |
| Fuseholder | 1-pole, Shocksafe category PC2 acc. to |
| | IEC 60127-6, |
| | for fuse-links 5 x 20mm |
| Rated Power Acceptance @ | 5 x 20: 1.6W (1 pole) |
| Ta 23 °C | |
| Power Acceptance @ Ta > | Admissible power acceptance at higher |
| 23°C | ambient temperature see derating cur- |
| | Ves |
| Line Switch | 2-pole, non-illuminated, acc. to IEC |
| | 61058-1 |
| | Technical Details |
| Line Filter | Standard version, IEC 60939, UL 1283, |
| | CSA C22.2 no. 8 |
| | Technical Details |
| MTBF | > 1'700'000 h acc. to MIL-HB-217 F |
| | |

Approvals and Compliances

Detailed information on product approvals, code requirements, usage instructions and detailed test conditions can be looked up in Details about Approvals

SCHURTER products are designed for use in industrial environments. They have approvals from independent testing bodies according to national and international standards. Products with specific characteristics and requirements such as required in the automotive sector according to IATF 16949, medical technology according to ISO 13485 or in the aerospace industry can be offered exclusively with customer-specific, individual agreements by SCHURTER.

Approvals

The approval mark is used by the testing authorities to certify compliance with the safety requirements placed on electronic products. Approval Reference Type: FKH

| Approval Logo | Certificates | Certification Body | Description |
|----------------|---------------|--------------------|------------------------------|
| 10 | VDE Approvals | VDE | Certificate Number: 40004665 |
| c FL us | UL Approvals | UL | UR File Number: E72928 |

Product standards

Product standards that are referenced

| Organization | Design | Standard | Description |
|--------------|-----------------------|------------------|---|
| IEC | Designed according to | IEC 60320-1 | Appliance couplers for household and similar general purposes |
| IEC | Designed according to | IEC 60939 | Passive filters for suppressing electromagnetic interference |
| IEC | Designed according to | IEC 60127-6 | Miniature fuses. Part 6. Fuse-holders for miniature fuse-links |
| IEC | Designed according to | IEC 61058-1 | Switches for appliances. Part 1. General requirements |
| (UL) | Designed according to | UL 498 | Standard for Attachment Plugs and Receptacles |
| (UL) | Designed according to | UL 1283 | Passive filters for suppressing electromagnetic interference |
| CSA Group | Designed according to | CSA C22.2 no. 42 | General Use Receptacles, Attachment Plugs, and Similar Wiring Devices |
| CSA Group | Designed according to | CSA C22.2 no. 8 | Electromagnetic interference (EMI) filters |

Application standards

Application standards where the product can be used

| | • | | |
|--------------|--------------------------------|----------------|--|
| Organization | Design | Standard | Description |
| IEC. | Suitable for applications acc. | IEC/UL 62368-1 | Audio/video, information and communication technology equipment - Part 1: Safety requirements |
| IEC | Suitable for applications acc. | IEC 60601-1 | Medical electrical equipment - Part 1: General requirements for basic safety and essential performance |
| IEC | Suitable for applications acc. | IEC 60335-1 | Safety of electrical appliances for household and similar purposes. Meets the requirements for appliances in unattended use. This includes the enhanced requirements of glow wire tests acc. to IEC 60695-2-11 or -12 & -13. |

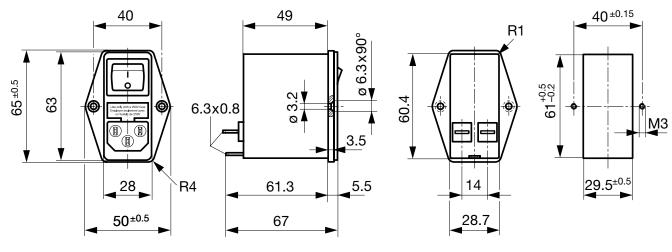
Compliances

The product complies with following Guide Lines

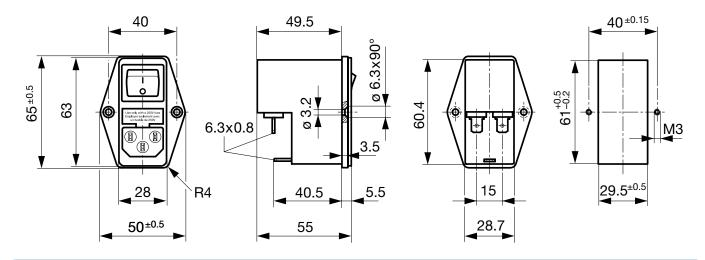
| Identification | Details | Initiator | Description |
|----------------|--------------------------------|-------------|---|
| CE | CE declaration of conformity | SCHURTER AG | The CE marking declares that the product complies with the applicable requirements laid down in the harmonisation of Community legislation on its affixing in accordance with EU Regulation 765/2008. |
| UK CA | UKCA declaration of conformity | SCHURTER AG | The UKCA marking declares that the product complies with the applicable requirements laid down in the British Amendment of Regulation (EC) 765/2008. |
| | RoHS | SCHURTER AG | Directive RoHS 2011/65/EU, Amendment (EU) 2015/863 |
| (| China RoHS | SCHURTER AG | The law SJ / T 11363-2006 (China RoHS) has been in force since 1 March 2007. It is similar to the EU directive RoHS. |
| REACH | REACH | SCHURTER AG | On 1 June 2007, Regulation (EC) No 1907/2006 on the Registration, Evaluation, Authorization and Restriction of Chemicals 1 (abbreviated as "REACH") entered into force. |
| 00 | White Paper Glow wire test | SCHURTER AG | Meets the requirements of IEC 60335-1 for appliances in unattended use. This includes the enhanced requirements of glow wire tests acc. to IEC 60695-2-11 or -12 &-13. |
| T | Medical Equipment | SCHURTER AG | Suitable for use in medical equipment according to IEC/UL 60601-1 (1 MOOP, 1 MOPP) |

Dimension [mm]

Case 45



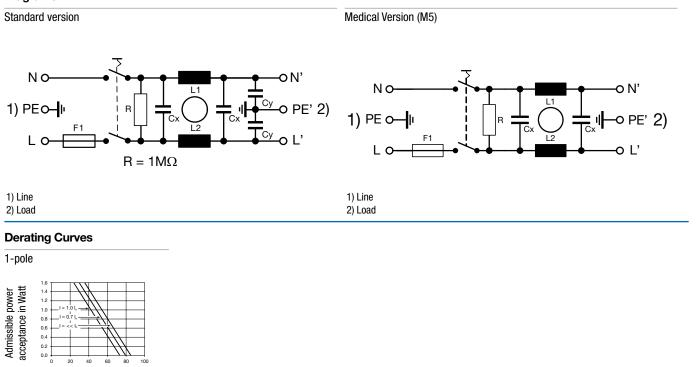
Case 50



Technical Data of Filter-Components

| Rated Current [A] | Filter-Type | Inductances L [mH] | Capacitance CX [nF] | Capacitance CY [nF] | R [Μ Ω] |
|----------------------|----------------------|-----------------------|------------------------|------------------------|----------------|
| 1 | Standard version | 2 x 10 | 68 | 2.2 | 1 |
| 2 | Standard version | 2 x 4 | 68 | 2.2 | 1 |
| 4 | Standard version | 2 x 1.5 | 68 | 2.2 | 1 |
| 6 | Standard version | 2 x 0.8 | 68 | 2.2 | 1 |
| 10 | Standard version | 2 x 0.3 | 68 | 2.2 | 1 |
| 1 | Medical Version (M5) | 2 x 10 | 68 | - | 1 |
| 2 | Medical Version (M5) | 2 x 4 | 68 | - | 1 |
| 4 | Medical Version (M5) | 2 x 1.5 | 68 | - | 1 |
| 6 | Medical Version (M5) | 2 x 0.8 | 68 | - | 1 |
| 10 | Medical Version (M5) | 2 x 0.3 | 68 | - | 1 |

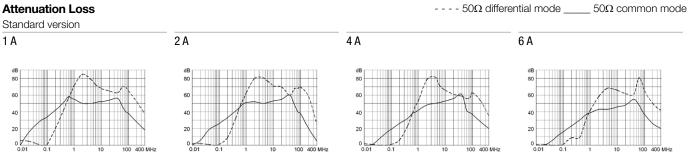
Diagrams



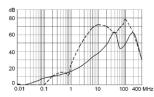
Attenuation Loss

Ambient air temperature Ta °C

0.0



10 A



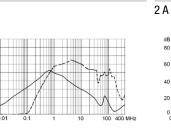
dB 80

60

40

20

Medical version (M5)



10 A

1 A

dB 80

60

40

20

| dB 80 | | | | |
|----------|-----|-----|-------------|--|
| 60 | | | \bigwedge | 1m |
| 40 | | | / | V ~ |
| 20 | | - É | | ~~~~~~~~~~~~~~~~~~~~~~~~~~~~~~~~~~~~~~ |
| 0.01 | 0.1 | 1 | 10 | 100 400 MHz |

All Variants

| Туре | Rated Current [A] | Filter-Type | Fuseholder | Line Switch | Housing | Material: Housing | Order Number |
|------|----------------------|----------------------|------------|-------------|---------|---------------------|--------------|
| | | | | | | | |
| FKH | 1 | Standard version | 1-pole | 2-pole | 45 | Aluminum | 4304.4041 |
| FKH | 2 | Standard version | 1-pole | 2-pole | 45 | Aluminum | 4304.4042 |
| FKH | 4 | Standard version | 1-pole | 2-pole | 45 | Aluminum | 4304.4043 |
| FKH | 6 | Standard version | 1-pole | 2-pole | 45 | Aluminum | 4304.4044 |
| FKH | 10 | Standard version | 1-pole | 2-pole | 45 | Aluminum | 4304.4045 |
| FKH | 1 | Medical Version (M5) | 1-pole | 2-pole | 45 | Aluminum | 4304.4046 |
| FKH | 2 | Medical Version (M5) | 1-pole | 2-pole | 45 | Aluminum | 4304.4047 |
| FKH | 4 | Medical Version (M5) | 1-pole | 2-pole | 45 | Aluminum | 4304.4048 |
| FKH | 6 | Medical Version (M5) | 1-pole | 2-pole | 45 | Aluminum | 4304.4049 |
| FKH | 10 | Medical Version (M5) | 1-pole | 2-pole | 45 | Aluminum | 4304.4050 |
| FKH | 1 | Standard version | 1-pole | 2-pole | 50 | Nickel plated steel | 4304.4001 |
| FKH | 2 | Standard version | 1-pole | 2-pole | 50 | Nickel plated steel | 4304.4002 |
| FKH | 4 | Standard version | 1-pole | 2-pole | 50 | Nickel plated steel | 4304.4003 |
| FKH | 6 | Standard version | 1-pole | 2-pole | 50 | Nickel plated steel | 4304.4004 |
| FKH | 10 | Standard version | 1-pole | 2-pole | 50 | Nickel plated steel | 4304.4005 |

Most Popular.

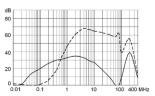
Availability for all products can be searched real-time: https://www.schurter.com/en/info-center/support-tools/stock-check-distributors

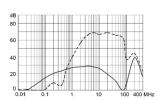
Packaging unit

10 Pcs

4 A







0859.0074

Accessories

Description







Mating Outlets/Connectors

Category / Description

Appliance Outlet Overview complete



| 4787, Mounting: Screw-on mounting, Appliance Outlet: IEC Solder terminals, 10 A, Suitable for appliances with pro- tection class I | 4787 |
|---|------|
| 4788, Mounting: Snap-in version, Appliance Outlet: IEC Solder / Quick Connect, 10 A, Suitable for appliances with protection class I | 4788 |
| IEC Appliance Outlet F or H, Screw-on Mounting, Front Side, Solder, PCB or Quick-connect Terminal | 5091 |

Connector Overview complete



| 4782 Mounting: Power Cord, 3 x 1 mm ² / 3 x 18 AWG, Cable, Connector: IEC C13 | 4782 |
|---|---------|
| 4785 Mounting: Power Cord, 3 x 1 mm ² / 3 x 18 AWG, Cable, Connector: IEC C13 | 4785 |
| 4300-06 Mounting: Power Cord, 3 x 1 mm ² / 3 x 18 AWG, Cable, Connector: IEC C13 | 4300-06 |
| 4781 Mounting: Power Cord, Cable, Connector: IEC C15 | 4781 |
| 4784 Mounting: Power Cord, 3 x 1 mm ² / 3 x 18 AWG, Cable, Connector: IEC C15 | 4784 |